

### THE PSYCHOLOGY OF USING ONE'S HANDS TO BUILD SOLUTIONS

Talking about ideas vs. building ideas with our hands can generate radically different results. In a nutshell, when we merely talk about ideas, we are turning on parts of our brain that serve more as the executive office of our minds and that regulate decision-making and keep us focused on survival. This survival mode can really hamper our ability to be creative in our thinking. However when we use our hands to build ideas, we activate parts of our brain that are less regulatory and more responsible for emotions, allowing for creative ideas to flow forth.



As we know, kids can readily imagine worlds that don't exist; whereas adults have a much harder time doing so. Much of this change has to do with the fact that the regulatory part of our brains, the prefrontal cortex, is not fully formed until we are in our mid-20s. To essentially bypass the executive office of our brains, we can work with our hands to get out of survival mode and into being creative. As such, when engaging people of all ages in imagining and designing more walkable and roll-able routes to school, you can maximize creativity and visionary thinking by engaging everyone with their hands.





#### MATERIALS NEEDED

If conducting the workshops in person, you will need letter-sized colored construction paper, one sheet of which will need to be placed in front of every chair at each table prior to participants arriving. These will serve as the bases for each participant's model and for the larger models for the second half of the workshop. Next, provide as many found objects as you can assemble together atop a table in one central location that everyone can access. These objects might include but aren't limited to hair rollers, popsicle sticks, fake leaves, trinkets, figurines, and pipe cleaners. In fact, it is better to use objects that are not immediately recognizable as typical elements of a physical place (e.g. small buildings) and instead use objects that could be used to represent a variety of elements within a built and emotional landscape. For example, hair rollers could represent buildings, but they could equally represent a memory of spending time with one's grandmother while she styled her hair. In essence, the choice of objects should allow for maximum flexibility of interpretation and creativity.

If conducting the workshops online, participants will use objects that they have lying around their homes: plants, pens, pencils, silverware, books—anything they would like to use and that is accessible. They don't need to use construction paper as a base but can instead use a book or table or simply build their model on the floor.

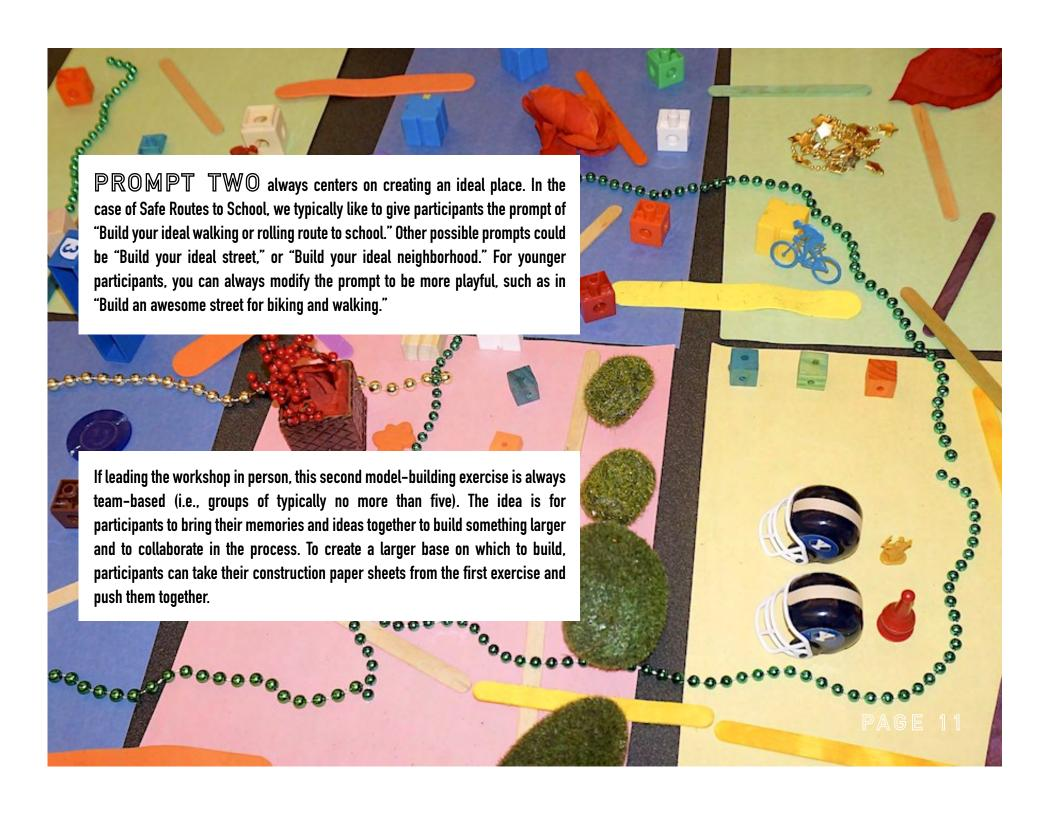




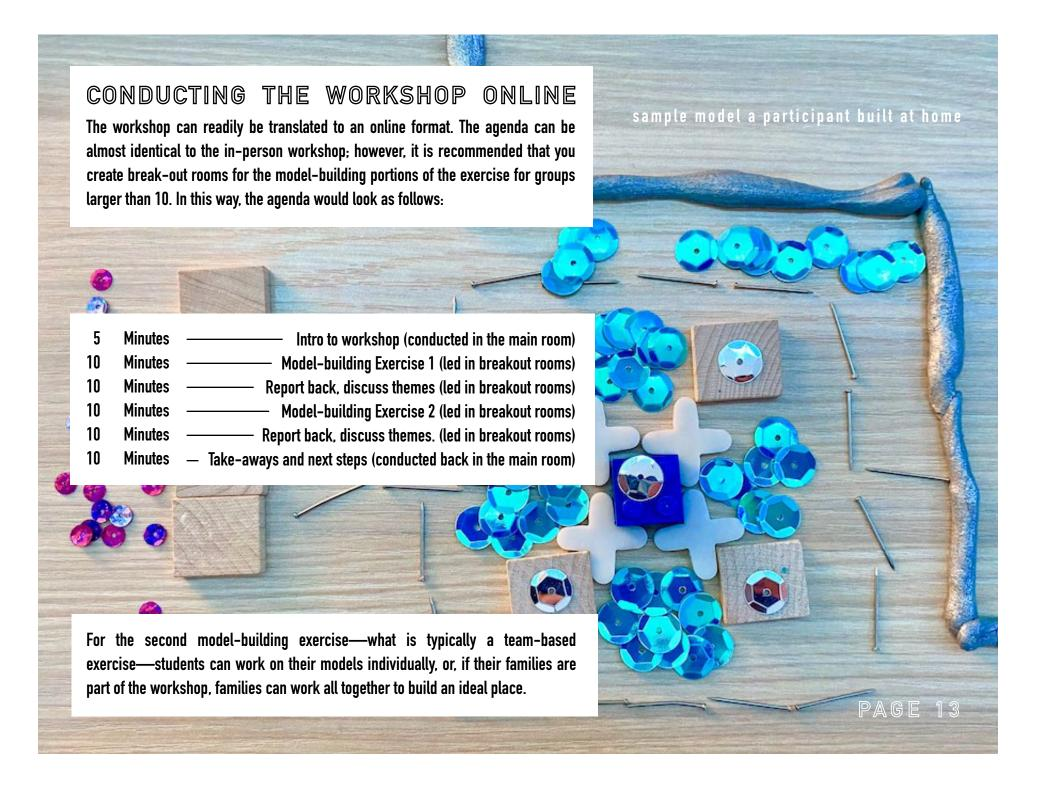









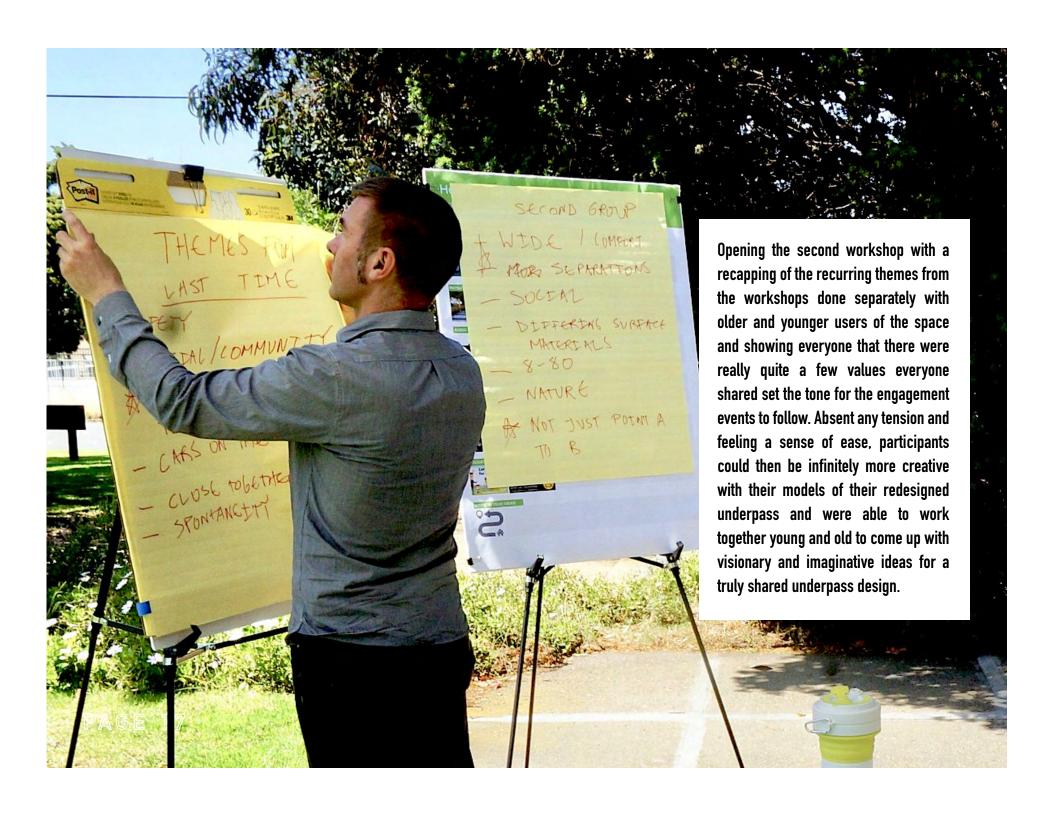














Documenting outcomes can be done in simple and more complex ways. The simplest is through photos, and then a recording of all of the core elements of the models and themes. These can then be translated into a simple write-up accompanied by visuals. If, say, moving toward more formal design proposals is part of the overall scope, we recommend using the themes as guiding

Documenting outcomes can be done in simple and more complex ways. The simplest is through photos, and then a recording of all of the core elements of the models and themes. These can then be translated into a simple write-up accompanied by visuals. If, say, moving toward more formal design proposals is part of the overall scope, we recommend using the themes as guiding principles from start to finish of the design process. Core elements of the memories and ideal places can be categorized into types of spaces and places (e.g., hang-out, comfort, cozy, exciting, nature-filled) so that you can work these kinds of spaces and places into the design without having to be too literal with working in each and every idea and component. In this way, participants can still see their ideas and designs in the final product even if it doesn't embody a literal recreation of each and every component.

ARGA WHERE BY SPEEDS,

BY KING N/ M-YR-BLD POIN

WOULD TAKE FRIENDS THERE,

FURTHER GRANICE WANES, MAKENIG WANES, MAKENIG WANES, MAKENIG WANES, MAKENIG WANES

THEMES witon SEPARAT SPACE TO DC solth witch TRINENTAL 6 L TERRALI -NATURS MOT TUST



## ADDITIONAL RESOURCES

PLACE IT! WEBSITE

www.placeit.org

WATCH TRAINING

https://bit.ly/3l25Fou

USEFUL ARTICLES

How do you teach kids urban planning? Let them play <a href="https://bit.ly/3sRiOTQ">https://bit.ly/3sRiOTQ</a>

Designers and planners take note:

People's fondest memories rarely involve technology

https://bit.ly/3riZDSt

PLACE IT! YOUTUBE CHANNEL

https://bit.ly/3qDA39K



RESOURCES

#### PLACE IT! CONTACT INFO

James Rojas: jamestrojas@gmail.com

#### PRAIRIEFORM WEBSITE

www.prairieform.com

#### PRAIRIEFORM YOUTUBE CHANNEL

https://bit.ly/3rKmlDh

#### PRAIRIEFORM CONTACT INFO

John Kamp: kamp@prairieform.com

#### SAFE ROUTES PARTNERSHIP

www.saferoutespartnership.org

# CREATED IN

### COLLABORATION WITH





